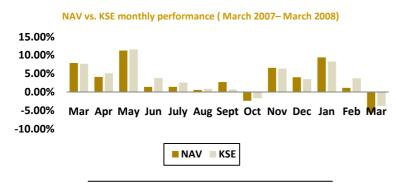
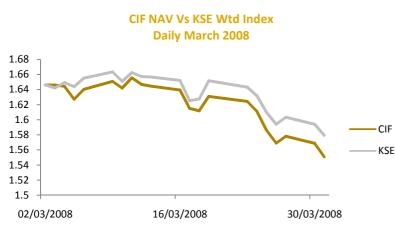
Monthly Fund Performance

	Mar	Apr	May	Jun	July	Aug	Sept	Oct	Nov	Dec	Jan	Feb	Mar
NAV	7.9%	4.1%	11.3%	1.4%	1.4%	0.6%	2.7%	-2.4%	-6.6%	4.03%	9.44%	1.13%	-5.51%
KSE	7.7%	5.1%	11.6%	3.8%	2.6%	0.9%	0.7%	-1.7%	-6.4%	3.51%	8.28%	3.76%	-3.76%





Investment Policy

The Fund management team has adopted a seamless, strategic and analytical approach towards enhancing fund returns while controlling risk, through maintaining a well diversified, high alpha, low beta profile to achieve capital appreciation, paying attention to valuation relative to growth, maintaining minimal losses. Extensively analyzing securities and monitoring company changes and rebalancing the fund with socio-economic changes.

Legal Disclaimer

Coast Mutual Funds are not deposits in, or obligations of, and are not guaranteed by any financial institution. Mutual funds are subject to investment risk. The investment return and principal value of an investment in a mutual fund will fluctuate, and an investor's shares when redeemed may be worth more or less than their original cost. Past performance does not guarantee future results.



Fund Manager Coast Investment Co. Management Fees 1% per annum Performance 20% above 10% return Fund Structure Open-Ended Fund

Fund Summary

NAV YTD - 2008

Monthly Performance of the Fund

YTD - 2008	4.57%	8.12%
Since Inception	173.9%	459.9%
Volatility – SD (12months)	5.37%	4.97%
Sharpe Ratio (Inception)	1.89	4.02
Beta	0.834	

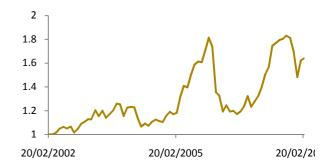
KSE Wtd

Fund

1.55065

Top Five Holdings				
1 - ZAIN				
2 - Kuwait Finance House				
3 - Kuwait Cement				
4 - KIPCO				
5 - Kuwait Foods (Americana)				
Funds Sectors Allocation				
Banking Sector	21.00%			
Investment Sector	14.1%			
Insurance Sector	0.00%			
Real Estate Sector	5.60%			
Industrial Sector	16.70%			
Services Sector	33.40%			
Food Sector	6.10%			
Unquoted Sector	0.40%			
Cash	4.83%			

Coast Investment Fund NAV - Since Inception



Inception Date 2002 March Currency Kuwaiti Dinar Minimum Investment 1,000 units Subscription/Redemption Up to 2.0% Subscription/Redemption Monthly Custodian: Gulf Bank Custodian fees 0.125% per annum Benchmark KSE weighted Index Zawya Code CICCOIN.MF Net Assets: 106 Million Auditor Grant Thornton



مشیرکا الساحس المشتقی والاستقارش به الالال COAST INVESTIVENT & DEVELOPMENT CO K & C (CLOSED) Coast Building, Shuhada Street, Al Shara Area, Near Sawaber Complex T (765) 2468388 F (765) 2415364 / 2408732 P.O. Box 26755, Safat 13128 Kowait cidco@coast.com.kw www.coast.com.kw